

Ecclesfield School Year 9 Options Booklet 2023

White Pathway

Work Hard Be Kind Aim High Show GRIT

Table of Contents

The Options Process: Information for Parents	3
GCSEs – The New Progress Measure Explained	4
Qualifications and Courses Explained	5
List of Qualifications Available	6
Advice for Students about Options	7
Post 16 Pathways	8
Who can help me with my Choices?	8
Post-16 Career Progression	10
Pathways at Ecclesfield School	10
Compulsory Core Subjects	11
Option Subjects	11
Subject Descriptions	12
White Pathway Option Form	37

The Options Process: Information for Parents

Dear Parent/Carer

In September 2024, your child will be starting Key Stage 4 and will begin a two year programme of study, which will lead to a range of nationally recognised qualifications.

This booklet will give you information about the subjects that will make up this two year programme of study. The separate subject booklet contains information about the different types of qualifications which are on offer and the core subjects that all students must study.

Parents, students and school staff all play a part in choosing options. We advise parents and carers to take time to sit and discuss the information in this booklet with their child to make sure that the most appropriate choices are made.

The Y9 Pathways & Options Evening in November will allow you to discuss possible subject choices, suitable pathways for your child and to meet careers advisors, teachers and course leaders from the optional subjects the school has to offer.

The key dates and deadlines for the Option process are as follows:

November 2023 Options Book sent home with student

16th November 2023
 Y9 Parents' Evening

• 23rd November 2023 Y9 Options Evening for students and parents

November – December 2023 Series of Options assemblies and info sharing in lessons

January 2024
 Options Interviews start (an opportunity for students to discuss)

their thoughts and for us to identify any students who may need

more support in making their choices)

7th February 2024 Deadline to return Options Form to Form Tutor

• Easter 2024 Option choices sent to parents

A copy of the Option Choice Form is available in the back of this booklet; additional copies will also be available on the school website. All students must complete the Option Choice Form and return it to their Form Tutor by **7**th **February 2024**.

We do our best to ensure that each student is allocated their choice of options but this depends on the numbers opting for each subject and the availability of teaching staff. *Please note, we are unable to run groups that are too small to be viable (the minimum group size is 15).*

You will need to put down reserve choices on the Option Form to help us allocate a subject to your child if their first choice is not available. **Please list subjects in order of preference.**

Should any problems arise with the choices made by your child we will contact you to discuss this and suggest possible solutions.

If at any time you have questions about Key Stage 4 courses, or the options process, please contact school. We will do our best to help you.

Yours sincerely,

Emily Martin Assistant Head teacher

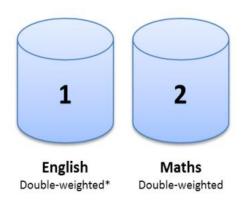
GCSEs – Progress Measure Explained

From 2015, a new examination outcomes measure called **Progress 8** was introduced to schools. This is a headline for whole school student outcomes. It recognises individual subject success for students showing progress made from their end of Y6 starting point (a scaled score for English Reading and Maths) through to their final examination outcome. Progress 8 will measure the progress students make over their best 8 subjects studied at Key Stage 4, even though they may take examinations in more than 8 subjects. Students will leave school with a Progress 8 and Attainment 8 score. **Attainment 8** being the average of the best 8 actual grades they achieve.

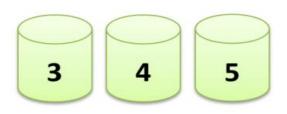
The **English Baccalaureate** (Ebacc) consists of English, Maths, Sciences, Geography or History and a Language. Computer science is also considered to be an EBACC subject.

In order to ensure maximum attainment and future opportunities for all of our students we have designed our curriculum so that it meets the Government requirements for Progress 8, for which there are 8 'Buckets' to fill with 8 individual subjects.


A visual representation of the 'buckets' is shown below:



^{*}Higher score of English Language <u>or</u> English Literature double-weighted if a student has taken both qualifications



EBacc qualifications
(sciences, computer science, geography,
history and languages)



'Open group'
Remaining EBacc qualifications and other approved qualifications

(GCSEs and other approved academic, arts or vocational qualifications)

Qualifications and Courses Explained

The qualifications offered at Key Stage 4 will give your child the opportunity to choose a range of learning experiences, which motivates them, challenges them and gives them the knowledge, skills and understanding they need to succeed in education, work, and life. All qualifications fit into a national framework understood by colleges and employers.

GCSE (General Certificate of Education)

GCSEs generally involve studying the theory of a subject, which has a final assessment through a terminal exam at the end of Year 11. Some subjects require a student to sit 3 separate papers. Some GCSEs, however, may be a combination of coursework and practical assessments.

All GCSE's are graded from 1 (the lower grade) to 9 (the higher grade). The grid below shows the Vocational/BTEC equivalencies for grading of the new GCSEs:

GCSE grading	Vocational/BTEC
9	Level 2 Distinction*
8	Level 2 Distinction
7 6	Level 2 Merit
5 (strong pass) 4 (standard pass)	Level 2 Pass
3	Level 1 Distinction
2	Level 1 merit
1	Level 1 Pass

Vocational courses

BTEC qualifications are vocationally related qualifications, which cover various work areas. These courses are mainly coursework based but all will include some element of external assessment or test.

Level 2 qualifications are graded at Pass, Merit, Distinction and Distinction* which are broadly equivalent to GCSE grades 9-4. Level 1 qualifications are equivalent to GCSE grades 1-3.

List of Qualifications Available

GCSE Art, Craft & Design

GCSE Art & Design Photography

GCSE Business

GCSE Combined Science

GCSE Computer Science

Cambridge National L1/L2 Certificate in Engineering Manufacture

GCSE English Language

GCSE English Literature

BTEC L1/L2 Tech Award in Enterprise

GCSE French

GCSE Geography

GCSE German

Cambridge National L1/L2 Certificate in Health and Social Care

GCSE History

WJEC L1/L2 Award in Hospitality & Catering

Edugas L1/L2 Tech Award in Information Technology

GCSE Mathematics

BTEC L1/L2 Tech Award in Music

BTEC L1/L2 Tech Award in Performing Arts

GCSE Physical Education

GCSE Religious Studies

GCSE Spanish

<u>Cambridge Nationals L1/L2 Certificate in Sport Science</u>

GCSE Statistics

Advice for Students about Options

Good information is the key to making successful choices:

- You need to think very carefully about which subjects you enjoy and which ones you are good at.
- You need to get as much information as you can and ask for advice from your parents/carers and teachers.
- You need to think about your future career and your longer-term plans.
- We hope that you will be able to take your chosen courses, though we cannot of course, quarantee this.

Please choose a subject because:

- You have thought clearly about everything.
- You have done your research, especially about new subjects and qualifications.
- You know what the subject and assessment process involves.
- You are good at the subject, you like it or have a talent for it.
- You have considered your best way of working and learning. Some students prefer practical work or work-related learning, some prefer end of course exams, and others prefer regular continuous assessments.

Please do not choose a subject because:

- You like or dislike a teacher.
- Your friends are doing it.
- You think that it will be an easy subject.

The Pathway & Options Evening on **23rd November** will explain the Options process in more detail and help familiarise you with some of the new subjects.

If in doubt, ask for help and support from your subject teachers, Form Tutor or a member of the Pastoral team.

During the Options process, you will receive an interview with a senior member of staff. Here you will have an opportunity to discuss your future plans.

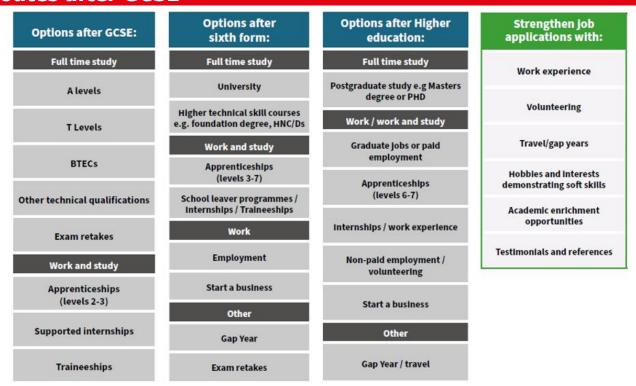
PLEASE NOTE: All courses, particularly those in included in the GCSE and Vocational (BTEC) Option sections are subject to changes as a direct result of governmental reforms. In addition, all courses are subject to a minimum number for viability; a minimum of 15 students are needed in order for a group to be viably run.

Post 16 Pathways

The table below highlights some examples of the recommended subject choices for different career pathways. The recommendations below are based on The Sheffield College career guidance. These should be considered in conjunction with research into University and employment routes. Students will be able to gain more knowledge of career routes and relevant subject choices during subject presentations, options interviews and at the Pathways & Options Evening.

Evening.		T		Becommended 2005
	Progression Pathways	Post-16 Subjects You Need	Other Suggested Subjects	Recommended GCSE and Level 2 BTEC Course Choices
STEM (Science, Technology, Engineering,	Engineering	Maths, Physics	Chemistry, Computing, Electronics, Further Maths, Product Design	Triple Science Engineering manufacture Computer Science MFL
Maths) (Any students	Medicine & Dentistry	Biology, Chemistry	Maths, Physics, Psychology	Triple Science MFL
wishing to pursue medical,	Veterinary	Biology, Chemistry	Maths, Physics, Psychology	Triple Science MFL
veterinary or dentistry routes must have at least two strong grades in Science)	Allied Medical Professions	Dependant on role	Biology, Chemistry, Health & Social Care, Philosophy & Ethics, Psychology, Sociology, Sport / Sport & Exercise Science	Triple Science PE or Sport Science Health and Social Care MFL Performing Arts/Art
	Enterprise & Accounts	Dependant on role	Accounts, Enterprise, IT, Maths	Computer Science Business MFL
Enterprise & Legal	Law & Politics	Dependant on role	Enterprise, English Language, Gov't & Politics, Geography, History, Philosophy & Ethics, Psychology, Sociology	Geography History Business MFL
Professions	Retail & Marketing	Dependant on role	Accounts, Enterprise, IT, Maths, Psychology	Business Computer Science MFL
	Events Staging & Management	Dependant on role	Enterprise, Electronics, Media, Theatre Studies, Travel and Tourism	Performing Arts/Music Business Art MFL Hospitality & Catering
	Teaching	Select at least one Curriculum Subject	Biology, English, Geography, Health & Social Care, History, Maths, Sociology	Health and Social Care Science History Geography PE or Sport Science MFL
	Geography & Environmental	Geography	Biology, Chemistry, Gov't & Politics, Product Design, Sociology	Geography Engineering MFL
Professional Studies / Social Sciences	Journalism, English & Media	English Language	English Lit, Film Studies, Gov't & Politics, Geography, History, Media, Photography, Theatre Studies	Geography History Business IT Drama/Music MFL
	Research	Dependant on role	English, Geography, History, Philosophy & Ethics, Sociology	Geography History Health and Social Care Computer Science MFL
	Psychology, Criminology & Forensics	Chemistry and /or Psychology	Biology, Health & Social Care, Sociology	Triple Science Health and Social Care MFL
Creative Arts &	Creative and Performing Arts	Dependant on role	Dance, History, English, Film Studies, Media, Music, Textiles, Theatre Studies	Performing Arts/Music Art/Photography History MFL
Creative Arts & Digital Media	Creative & Digital Media	Dependant on role	Art / Graphics or Photography, English, IT, Music, Media, Textiles	Art/Photography Computer Science IT Music MFL

Routes after GCSE



Source: theparentsguideto.co.uk

Your child does not need to know exactly what they want to do Post 16 at this stage, but it may be useful to some to start to explore this now, and use this to help guide the options they choose for their GCSEs.

Post 16, the main options for your child is for them to continue in full time education or take an apprenticeship/ training. They cannot go into the workplace without some educational component to the role. Things they should consider are the type of qualification they are going to study; what type of learning suits them best (classroom or practical); and what they enjoy. Options can include:

- 1. A Levels
- 2. BTEC Nationals study takes place over 2 years and is a combination of practical and theory. Knowledge is tested through coursework and a final examination (comprising 40% of the total grade).
- 3. T Levels a vocational alternative to A levels and involve a mix of classroom learning (about 80%) and practical experience (about 20%) including a 45 day on-the-job placement in a genuine business.
- 4. Apprenticeships real jobs which include learning elements which might take place at university, college or an education provider. Apprenticeships were developed to help address the skills shortage in UK businesses. Sixteen-year-olds can start an apprenticeship at Level 2/3.
- 5. Supported Internships Internships are usually short-term arrangements without a formal qualification. They do offer an insight into business, networking opportunities, the possibility of job offers afterwards and the ability to learn practical, transferable skills.
- 6. Traineeships short-term work placings lasting up to a maximum of six months. The work experience element includes at least 100 hours on the job training to help provide the necessary experience to undertake apprenticeships or other employment.
- 7. Other technical qualifications include Cambridge Technicals, City and Guilds, National Vocational Qualifications and Tech Bac (similar to the International Baccalaureate). They are vocational driven courses i.e. centred around jobs and are well suited to students who prefer a more practical working style but still want to include classroom learning in their education.

Who can help me with my Choices?

There are many people who will help you with the decisions you need to make. Your aim at the end of this process is to have chosen a programme of study that includes a variety of subjects relevant to your future aims and aspirations.

Remember to look at subjects that you will enjoy. If you have strong career interests at this stage, you will need to identify the subjects that you will need to enter that career. If you have not considered careers yet, you will need to make choices that do not limit your career choices later on.

Subject Teachers

Once you have read through this booklet, talk to the teachers of the subjects you are interested in and use the resources available on the school website.

Careers Advisor

Ms L Cassell can give you more details about Post-16 pathways that you may be interested in and will advise you on appropriate option choices.

Post-16 Career Progression

You may or may not have started to consider the career pathways you are interested in. The following information may be helpful if you interested in planning towards a particular career.

As the competition for Post-16, Sixth Form and University places increases, the option choices you make for your GCSEs can impact on the options you are able to access later on in education.

The pathway table pulls together combinations of Post-16 subjects that are most sought after for particular university courses (as researched by The Sheffield College). You will find recommended GCSE course options linked to each pathway to help guide you in your selections. The UCAS.com website also provides useful information regarding career paths and higher education pathways and the subjects required from GCSE and Post-16 level.

Pathways at Ecclesfield School

There are different pathways available to students at Ecclesfield School. Each Pathway offers your child an opportunity to be challenged and to achieve.

Why the White Pathway?

The White Pathway has been designed for students who have the academic profile to achieve well in a combination of core and some practical subjects. It recognises the preferred GCSE qualifications for Post-16 and training, Higher Education progression including Level 3, A-level and University study.

Compulsory Core Subjects

All students on the White Pathway are required to study the following compulsory core subjects:

- English Language & Literature
- Mathematics
- Trilogy Science
- Physical Education (core)
- PSHCE
- Either Geography or History (compulsory Humanities)
- Religion, Philosophy and Ethics (core)

Option Subjects

The table below highlights the range of option choices available for students in addition to the compulsory core subjects.

Compulsory subjects	Compulsory Humanities, choose one of the following	Option 1 Choose one of the following subjects	Option 2 Choose one of the following subjects	Option 3 Choose one of the following subjects
English	Geography	Art	Art	Art
Maths	or	Business	Business	Business
Combined	History	Computer Science	Computer Science	Computer Science
Science		Engineering	Engineering	Engineering
PE (core)		Health & Social Care	Health & Social Care	Health & Social Care
PSHCE		Hospitality & Catering	Hospitality & Catering	Hospitality & Catering
RPE (core)		Information Technology	Information Technology	Information Technology
		Music	Music	Music
		PE GCSE	PE GCSE	PE GCSE
		Performing Arts	Performing Arts	Performing Arts
		Photography	Photography	Photography
		Religious Studies	Religious Studies	Religious Studies
		Sport Science	Sport Science	Sport Science
		Statistics	Statistics	Statistics

Subject Descriptions

Art, Craft and Design

Exam board: Course title:	AQA GCSE Art, Craft and Design
Grading:	1-9
Links to other subjects	English, Maths, Technology, History, Media, ICT.
What will you learn on this course?	Art and Design is a practical subject area, which requires the application of knowledge, understanding, experimenting with media, planning, producing artwork and evaluating it. The course will focus upon looking at Artists, art processes and the exploration of materials and media using a variety of techniques ranging from drawing, painting, photography, mixed media, Photoshop, clay, textiles, 3D and printing. During the course students will produce a portfolio of two areas of themes to show their exploration journey, highlighting the skills they have learned, cumulating with a Final outcome based around those themes.
Skills that you will require to do this course	The course requires students to be independent, original and creative whilst developing, experimenting with a range of media then annotating their ideas and development.
	Students should have a sound understanding of a range of Art skills at KS3 and be capable of applying their knowledge and understanding in order to produce creative Artwork.
Assessment details	Coursework constitutes 60% of the total GCSE and is based on continual assessment (based on two Units). Working on this from the beginning of Year 10 through to December Y11. Coursework deadline is Christmas of Year 11. Control Test constitutes 40% of the total GCSE and is based on preparation from Year 11, January to April in lessons. The final outcome is produced during a ten hour controlled conditions exam.
	There are 4 Assessment Criteria (each marked out of 24). The details of which are below: AO1: Develop ideas through studying other Artists (Artist links) with continual annotation. AO2: Developing of ideas through experimentation and exploring a range of media (showing reflection and annotation throughout). AO3: Produce a range of drawings that show your intentions (ideas & observations). AO4: Produce a final outcome(s) that clearly shows a link with Artists and planning. This must show a clear 'joined up journey' through written reflections and observations throughout.
What can this course lead to?	A-Levels in Art and Design, Photography, Textiles, Ceramics, 3D, Fashion Design, Graphic Design, Architecture, Interior and Product Design. BTEC Level 2 Diploma Visual Arts, BTEC Level 3Art and Design or Creative Digital Media Production, Games Design (Concept Art and Character Design)
You need to	Be interested in art and creativity. The GCSE for Fine Art and Design in terms of course work (60%), focuses on two project journeys. Each journey needs to include the assessment areas above Artists research, experimenting with media, ideas and planning and a final outcome. The Final exam (40%) is another journey that also includes the assessment areas above Artists research, experimenting with media, ideas and planning and a final outcome.
Notes	As you may appreciate, this is a very expensive course to run and we do ask that students contribute to the cost of art materials and sketchbooks. This allows us to provide a good range of art resources and the materials students require to complete the course at a good standard. Revision Guides and Resources to support learning at home: http://www.aqa.org.uk/subjects/art-and-design/gcse/art-and-design-420 Useful Websites: http://artuk.org/# https://kids.tate.org.uk/ http://www.accessart.org.uk/ http://www.bbc.co.uk/schools/gcsebitesize/art/
Staff for first	LSilcock@ecclesfield-mlt.co.uk Mrs L Silcock -Curriculum Leader for Art and Photography
contact	<u>CWhitehouse@ecclesfield-mlt.co.uk</u> Mrs C Whitehouse – Lead Teacher for Art

Art and Design (Photography)

Evam haard	100
Exam board:	AQA CCSE Art and Design Photography
Course title: Grading:	GCSE Art and Design Photography 1-9
Links to other	
subjects	English, Maths, Technology, Media, ICT, Geography, History
What will you learn	Photography requires the application of knowledge, understanding, use of ICT,
on this course?	experimenting with media, planning, producing artwork and evaluating it through written annotations.
	The course will focus upon looking at Artists, Photography and processes exploration of media using a variety of techniques ranging from photography, mixed media, Photoshop, iPads, apps and printing techniques.
	During the course students will produce a portfolio of two/three areas of themes to show their exploration journey, highlighting the skills they have learned, cumulating with a Final outcome based around those themes.
Skills that you will require to do this course	The course requires students to be independent, original and creative whilst developing, experimenting with a range of ideas then annotating their findings and development.
	Students show have a sound understanding of Art skills at KS3 and be capable of applying their knowledge and understanding in order to produce creative Artwork.
Assessment details	Coursework constitutes 60% of the total GCSE and is based on continual assessment (based on two Units). Working on this from the beginning of Year 10 through to December Y11. Coursework deadline is Christmas of Year 11.
	Control Test constitutes 40% of the total GCSE and is based on preparation from Year 11, January to April in lessons. The final outcome is produced during a ten hour controlled conditions exam.
	There are 4 Assessment Criteria (each marked out of 24). The details of which are below: AO1: Develop ideas through studying other Artists (Artist links) with continual annotation. AO2: Developing of ideas through experimentation and exploring a range of media (showing reflection and annotation throughout). AO3: Produce a range of drawings that show your intentions (ideas & observations). AO4: Produce a final outcome(s) that clearly shows a link with Artists and planning. This
	must show a clear 'joined up journey' through written reflections and observations throughout.
What can this course lead to?	A-Levels in Art and Design, Photography, Fashion Design, Graphic Design, Architecture, Interior and Product Design. BTEC Level 2 Diploma Visual Arts, BTEC Level 3 Art and Design or Creative Digital Media
	Production, Games Design (Concept Art and Character Design)
You need to	Be interested in art and creativity. The GCSE for Photography in terms of course work (60%), focuses on two/three project journeys. Each journey needs to include the assessment areas above Artists research, experimenting with media, ideas and planning and a final outcome. The Final exam (40%) is another journey, that also includes the assessment areas above Artists research.
	is another journey that also includes the assessment areas above Artists research, experimenting with media, ideas and planning and a final outcome.
Notes	As you may appreciate, this is a very expensive course to run and we do ask that students
Notes	contribute to the cost of sketchbooks and materials. This allows us to provide a good range of art resources and the materials students require to complete the course at a good standard.
	Revision Guides and Resources to support learning at home:
	http://www.aqa.org.uk/subjects/art-and-design/gcse/art-and-design-420
	<u>Useful Websites:</u> http://artuk.org/# https://kids.tate.org.uk/
	http://www.accessart.org.uk/ http://www.bbc.co.uk/schools/gcsebitesize/art/
Staff for first	LSilcock@ecclesfield-mlt.co.uk Mrs L Silcock -Curriculum Leader for Art and Photography
contact	<u>JLindley@</u> <u>ecclesfield-mlt.co.uk</u> Miss Lindley – Lead Teacher Photography

Business

Exam board:	OCR
Course title:	GCSE Business
Grading:	9-1
Links to other	Maths, English, ICT
subjects	Tiddis, English, 101
What will you learn on this course?	 Marketing, including advertising, development of products, setting the best price. Recruitment, including how businesses get the right staff and keep them
	working well. Business structures, including the different ways to set up a business.
	 Finance, including how businesses get the money to set up and operate and how they make a profit.
	 Business operations, including how businesses produce the things we buy. Influences on businesses, including the environment and how many businesses are operating around the world.
Skills that you will require to do this course	You will be able to understand the business world which you will enter after finishing school/college/university. You will be able to make informed decisions and put forward arguments to persuade others. You will have the knowledge to help you set up a business of your own. The skills you learn such as evaluation and problem solving will be useful in several other subjects.
Assessment details	Your assessment will be two exams at the end of the course, each 90 minutes long.
	There is no controlled assessment (coursework).
	Some questions will be multiple choice. As well as this, some questions will be
	extended writing to test your ability to explain why you made a particular decision.
	You will also be tested on your comprehension skills when analysing a piece of text.
What can this	Business can lead on to many vocational qualifications and is a good stepping stone for
course lead to?	you in A Level subjects, especially economics, accountancy and of course A Level Business.
You need to	Have an interest in Business whether that is setting up your own or how larger businesses work. Have the ability to learn something brand new as this is one of the only subjects you have not studied at KS3.
Notes	This is a practical course, using real businesses as examples, you will learn skills to help you in decision making and be one step ahead in understanding how businesses operate
Staff for first	Mr S Khan <u>skhan@ecclesfield-mlt.co.uk</u> Curriculum Leader
contact	

Combined Science

Exam board: Course title:	AQA GCSE Combined Science
Grading:	New GCSE Grades 9-1
Links to other subjects	Maths, English, Geography, History, Physical Education and Design & Technology
What will you learn on this course?	Combined Science is offered to all students who have not chosen Triple Science as an option. The course focuses on scientific explanations and models, and gives students an insight into how scientists develop scientific understanding of ourselves and the world we inhabit.
Skills that you will require to do this course	The course requires students to be independent, have good maths skills and practical skills.
	Students should have a sound understanding of all basic concepts covered in GCSE from KS3 science lessons and be capable of applying their knowledge and understanding in order to be successful in KS4 science.
Assessment details	Combined Science is assessed using external terminal exams at the end of year 11 which will represent 100% of the final grade. There is no coursework aspect of the course
	The Combined Science GCSE will include 6x1 hour 15 minute exams. Each exam is worth 16.7%. Two exams for Biology, Chemistry and Physics in total. Both courses will include exam questions which are a mixture of multiple choice, structured, closed short answer, and open response questions.
What can this course lead to?	Science A levels, L3 BTEC Applied Science, L3 Engineering, Any vocational science based course. Ask teachers for more info.
You need to	Be inquisitive, ask deep meaningful questions about the inner-workings of the world around us and debate ethical and issues of new and controversial solutions to real world problems.
	With the development of Social Media and the spread of Fake News it is becoming more important than ever that we question the reliability of the things we encounter. The new GCSE Curriculum is focussed on getting students to develop their own understandings of the world around them and to develop their own evidence and understandings based on reliable sources and valid scientific data. Students will be required to ask Scientific questions and to design investigations which would produce valid data to support or disprove important questions and hypothesis.
Notes	Combined Science GCSE is a compulsory course to be taken by any student that does not choose to take Separate GCSE Sciences if invited
Staff for first contact	Mrs Wardle lwardle@ecclesfield-mlt.co.uk Curriculum Leader Mr Hemingway lhemingway@ecclesfield-mlt.co.uk Lead Teacher Mrs Buckley lbuckley@ecclesfield-mlt.co.uk Lead Teacher Mrs Tasker rtasker@ecclesfield-mlt.co.uk Assistant Headteacher

Computer Science

Exam board: Course title:	OCR GCSE Computer Science 9-1
Grading: Links to other subjects	Maths, English and Geography
What will you learn on this course?	You will learn about computer systems. This includes systems (CPU) architecture, memory and storage, computer networks, system security and ethics, morals and the law.
	You will also study computational thinking, algorithms and programming. This will include writing programs to solve problems. Writing and understanding key algorithms and understanding how computers represent and understand data. The course will look and understand Boolean logic using the words and, or and not.
Skills that you will require to do this course	A keen interesting in how computers work. An understanding of mathematics, average, perimeter and area calculations.
Assessment details	Computer Systems Exam 50%
	Computational Thinking, Algorithms and Programming Exam 50%
What can this course lead to?	Any job/course in computer science, ICT, design, engineering, mathematics, science, games design, music and anything else you could think of. Computer science is both the present and the future of every industry currently known and not yet created.
	Part of what made the Macintosh great was that the people working on it were musicians, poets, and artists, and zoologists, and historians. They also happened to be the best computer scientists in the world. But if it hadn't been computer science, these people would have been doing amazing things in other fields.
You need to	Have a keen interest in how computers work and a passion for learning more. You will need to show GRIT throughout the course and have independent learning skills.
Notes	The majority of work is completed digitally and computer rooms are made available and breaks, lunch and afterschool. Work can be completed at home if you have a computer.
Staff for first contact	Mr T Wright, twright@ecclesfield-mlt.co.uk Curriculum Leader

Engineering Manufacture

Course title: Grading: Cambridge Nationals Level 2 Links to other subjects What will you learn on this course? The OCR Level 2 in Engineering Manufacture has been designed to develop students' understanding of the processes involved in transferring a design concept into a product. They apply their knowledge and skills by operating manufacturing equipment following a design specification, using tools such as CAD/CAM. It is broken in to three aspects: RO14: Principles of Engineering Manufacture In this unit you will learn about the different types of manufacturing processes, the materials that can be used to manufacture products using these processes, and the factor to be considered when determining the manufacturing requirements of an engineered product. You will consider the different types of manufacturing process that are typically used in engineering, using specific examples of each process type. The engineering materials include ferrous and non-ferrous metals, polymers, ceramics, composites, and smart materials. You will understand how the properties of these materials relate to their manufacturing characteristics. In addition you will also develop an understanding of some of the current developments in engineering manufacture. RO15: Manufacturing a one-off product In this unit you will learn to identify the information required to make a product, plan the production of a product and carry out risk assessments for the processes, tools and equipment needed to produce a product in small quantities. You will also learn how to select and safely use the equipment, processes and tools required to mark out, measure and manufacture a product in small quantities, using a range of handheld equipment and conventional (non-Computer Numerical Control (CNC) machining methods. RO16: Manufacturing in quantity In this unit you will learn how to manufacture and use simple jigs and templates to support manufacturing in volume. By using CAD software you will learn how to set up and operate the CNC equipment and monitor t	Exam board:	OCR
Unks to other subjects What will you learn on this course? The OCR Level 2 in Engineering Manufacture has been designed to develop students' understanding of the processes involved in transferring a design concept into a product. They apply their knowledge and skills by operating manufacturing equipment following a design specification, using tools such as CAD/CAM. It is broken in to three aspects: RO14: Principles of Engineering Manufacture In this unit you will learn about the different types of manufacturing processes, and the factor to be considered when determining the manufacturing processes, and the factor to be considered when determining the manufacturing process that are typically used in engineering, using specific examples of each process type. The engineering materials include ferrous and non-ferrous metals, polymers, ceramics, composites, and smart materials. Pour will understand how the properties of these materials relate to their manufacturing rharacteristics. In addition you will also develop an understanding of some of the current developments in engineering manufacture. RO15: Manufacturing a one-off product In this unit you will learn to identify the information required to make a product, plan the production of a product and carry out risk assessments for the processes, tools and equipment needed to produce a product in small quantities. You will also learn how to select and safely use the equipment, processes and tools required to mark out, measure and manufacture a product in small quantities, using a range of handheld equipment and conventional (non-Computer Numerical Control (CNC) machining methods. RO16: Manufacturing in quantity In this unit you will learn how to manufacture and use simple jigs and templates to support manufacturing in volume. By using CAD software you will learn about the information needed to facilitate manufacture, and apply this in order to program Computer Numerical Control (CNC) equipment and monitor the quality of the manufactured products. YEAR 10 COURSE		
What will you learn on this course? The OCR Level 2 in Engineering Manufacture has been designed to develop students' understanding of the processes involved in transferring a design concept into a product. They apply their knowledge and skills by operating manufacturing equipment following a design specification, using tools such as CAD/CAM. It is broken in to three aspects: RO14: Principles of Engineering Manufacture In this unit you will learn about the different types of manufacturing processes, and the factor to be considered when determining the manufacturing requirements of an engineered product. You will consider the different types of manufacturing process that are typically used in engineering, using specific examples of each process type. The engineering materials include ferrous and non-ferrous metals, polymers, ceramics, composites, and smart materials. You will understand how the properties of these materials relate to their manufacturing characteristics. In addition you will also develop an understanding of some of the current developments in engineering manufacture. RO15: Manufacturing a one-off product In this unit you will learn to identify the information required to make a product, plan the production of a product and carry out risk assessments for the processes, tools and equipment needed to produce a product in small quantities, voing a range of handheid equipment and conventional (non-Computer Numerical Control (CNC) machining methods. RO16: Manufacturing in quantity In this unit you will learn how to manufacture and use simple jigs and templates to support manufacturing in volume. By using CAD software you will learn about the information needed to facilitate manufacture, and apply this in order to program Computer Numerical Control (CNC) equipment. In addition, you will learn how to set up and operate the CNC equipment and monitor the quality of the manufacture products. YEAR 10 COURSE CONTENT In Y10 students will be expected to complete the RO15 Unit where their Practical skills w		
What will you learn on this course? The OCR Level 2 in Engineering Manufacture has been designed to develop students' understanding of the processes involved in transferring a design concept into a product. They apply their knowledge and skills by operating manufacturing equipment following a design specification, using tools such as CAD/CAM. It is broken in to three aspects: RO14: Principles of Engineering Manufacture In this unit you will learn about the different types of manufacturing processes, the materials that can be used to manufacture products using these processes, and the factor to be considered when determining the manufacturing requirements of an engineered product. You will consider the different types of manufacturing process that are typically used in engineering, using specific examples of each process type. The engineering materials include ferrous and non-ferrous metals, polypmers, ceramics, composites, and smart materials. You will understand how the properties of these materials relate to their manufacturing characteristics. In addition you will also develop an understanding of some of the current developments in engineering manufacture. RO15: Manufacturing a one-off product In this unit you will learn to identify the information required to make a product, plan the production of a product and carry out risk assessments for the processes, tools and equipment needed to produce a product in small quantities. You will also learn how to select and safely use the equipment, processes and tools required to mark out, measure and manufacture a product in small quantities, using a range of handverture, and conventional (non-Computer Numerical Control (CNC) machining methods. RO16: Manufacturing in quantity In this unit you will learn how to manufacture and use simple jigs and templates to support manufacturing in volume. By using CAD software you will learn about the information needed to facilitate manufacture, and apply this in order to program Computer Numerical Control (CNC) equipment. In a		Science, Maths & Design Technology
In this unit yoù will learn about the different types of manufacturing processes, the materials that can be used to manufacture products using these processes, and the factor to be considered when determining the manufacturing requirements of an engineered product. You will consider the different types of manufacturing process that are typically used in engineering, using specific examples of each process type. The engineering materials include ferrous and non-ferrous metals, polymers, ceramics, composites, and smart materials. You will understand how the properties of these materials relate to their manufacturing characteristics. In addition you will also develop an understanding of some of the current developments in engineering manufacture. RO15: Manufacturing a one-off product In this unit you will learn to identify the information required to make a product, plan the production of a product and carry out risk assessments for the processes, tools and equipment needed to produce a product in small quantities. You will also learn how to select and safely use the equipment, processes and tools required to mark out, measure and manufacture a product in small quantities, using a range of handheld equipment and conventional (non-Computer Numerical Control (CNC) machining methods. RO16: Manufacturing in quantity In this unit you will learn how to manufacture and use simple jigs and templates to support manufacturing in volume. By using CAD software you will learn about the information needed to facilitate manufacture, and apply this in order to program Computer Numerical Control (CNC) equipment. In addition, you will learn how to set up and operate the CNC equipment and monitor the quality of the manufactured products. YEAR 10 COURSE CONTENT In Y10 students will be expected to complete the RO15 Unit where their Practical skills will be developed on a variety of engineering machinery and hand tooling. Alongside this they will develop their knowledge of the fundamentals of engineering for the RO14 unit (examinat	What will you learn	understanding of the processes involved in transferring a design concept into a product. They apply their knowledge and skills by operating manufacturing equipment following a
In this unit you will learn to identify the information required to make a product, plan the production of a product and carry out risk assessments for the processes, tools and equipment needed to produce a product in small quantities. You will also learn how to select and safely use the equipment, processes and tools required to mark out, measure and manufacture a product in small quantities, using a range of handheld equipment and conventional (non-Computer Numerical Control (CNC) machining methods. RO16: Manufacturing in quantity In this unit you will learn how to manufacture and use simple jigs and templates to support manufacturing in volume. By using CAD software you will learn about the information needed to facilitate manufacture, and apply this in order to program Computer Numerical Control (CNC) equipment. In addition, you will learn how to set up and operate the CNC equipment and monitor the quality of the manufactured products. YEAR 10 COURSE CONTENT In Y10 students will be expected to complete the RO15 Unit where their Practical skills will be developed on a variety of engineering machinery and hand tooling. Alongside this they will develop their knowledge of the fundamentals of engineering for the RO14 unit (examination unit). This finalises in the first external exam at the end of Y10 to be continued into Y11 for a first and final exam. We ask that a contribution of £10 be made for the use of materials and equipment within GCSE coursework. Skills that you will require to do this course Students need to have a keen interest in Engineering and all of its elements. Students need to be independent and happy to work with a wide range of machinery and tools. Students must be confident in producing and have good planning and documentary skills. Internally assessed documented practical = 60% Externally assessed Exam = 40 %		In this unit you will learn about the different types of manufacturing processes, the materials that can be used to manufacture products using these processes, and the factors to be considered when determining the manufacturing requirements of an engineered product. You will consider the different types of manufacturing process that are typically used in engineering, using specific examples of each process type. The engineering materials include ferrous and non-ferrous metals, polymers, ceramics, composites, and smart materials. You will understand how the properties of these materials relate to their manufacturing characteristics. In addition you will also develop an understanding of some
In this unit you will learn how to manufacture and use simple jigs and templates to support manufacturing in volume. By using CAD software you will learn about the information needed to facilitate manufacture, and apply this in order to program Computer Numerical Control (CNC) equipment. In addition, you will learn how to set up and operate the CNC equipment and monitor the quality of the manufactured products. YEAR 10 COURSE CONTENT In Y10 students will be expected to complete the RO15 Unit where their Practical skills will be developed on a variety of engineering machinery and hand tooling. Alongside this they will develop their knowledge of the fundamentals of engineering for the RO14 unit (examination unit). This finalises in the first external exam at the end of Y10 to be continued into Y11 for a first and final exam. We ask that a contribution of £10 be made for the use of materials and equipment within GCSE coursework. Skills that you will require to do this course Assessment details Students need to have a keen interest in Engineering and all of its elements. Students need to be independent and happy to work with a wide range of machinery and tools. Students must be confident in producing and have good planning and documentary skills. Internally assessed documented practical = 60% Externally assessed Exam = 40 %		In this unit you will learn to identify the information required to make a product, plan the production of a product and carry out risk assessments for the processes, tools and equipment needed to produce a product in small quantities. You will also learn how to select and safely use the equipment, processes and tools required to mark out, measure and manufacture a product in small quantities, using a range of handheld equipment and
In Y10 students will be expected to complete the RO15 Unit where their Practical skills will be developed on a variety of engineering machinery and hand tooling. Alongside this they will develop their knowledge of the fundamentals of engineering for the RO14 unit (examination unit). This finalises in the first external exam at the end of Y10 to be continued into Y11 for a first and final exam. We ask that a contribution of £10 be made for the use of materials and equipment within GCSE coursework. Skills that you will require to do this course Assessment details Internally assessed documented practical = 60% Externally assessed Exam = 40 %		In this unit you will learn how to manufacture and use simple jigs and templates to support manufacturing in volume. By using CAD software you will learn about the information needed to facilitate manufacture, and apply this in order to program Computer Numerical Control (CNC) equipment. In addition, you will learn how to set up and operate the CNC
require to do this course Assessment details need to be independent and happy to work with a wide range of machinery and tools. Students must be confident in producing and have good planning and documentary skills. Internally assessed documented practical = 60% Externally assessed Exam = 40 %		In Y10 students will be expected to complete the RO15 Unit where their Practical skills will be developed on a variety of engineering machinery and hand tooling. Alongside this they will develop their knowledge of the fundamentals of engineering for the RO14 unit (examination unit). This finalises in the first external exam at the end of Y10 to be continued into Y11 for a first and final exam. We ask that a contribution of £10 be made for the use of materials and equipment within
Externally assessed Exam = 40 %	require to do this course	need to be independent and happy to work with a wide range of machinery and tools. Students must be confident in producing and have good planning and documentary skills.
	Assessment details	
course lead to? also improve hand skills leading to trade jobs possibly.	What can this course lead to?	It opens the doors to jobs within the engineering industry, apprenticeship. Students will
You need to Students will need to be enthusiastic to understand the world of Engineering. The course will drive students to learn new and emerging technologies alongside developing their hand skills and engineering abilities.		Students will need to be enthusiastic to understand the world of Engineering. The course will drive students to learn new and emerging technologies alongside developing their

	Student will be rigorously challenged throughout the course to think and develop their personal skills and knowledge. We do have a number of local engineering companies that students will visit on trips leading to possible apprenticeships.
Notes	As you may appreciate, this is a very expensive course to run and we do ask that students contribute to the cost of materials. This is a one off cost and allows us to provide state of the art resources and the majority of materials students require.
Staff for first	sblashill@ecclesfield-mlt.co.uk Curriculum Leader
contact	achambers@ecclesfield-mlt.co.uk Lead Teacher on Engineering

English Language

Exam board:	AQA
Course title:	GCSE English Language 8700
Grading:	GCSE Grades 1-9
Links to other	Geography and History
subjects	Geography and history
What will you learn	Over the GCSE course, you will learn to read, understand, analyse and evaluate a range of
on this course?	different texts types and genres from the 19 th , 20 th and 21 st centuries. You will then apply this knowledge to help you develop your creative and transactional writing skills.
	You will explore a range of fiction and non-fiction texts and learn how to analyse the writer's use of language and structure to create specific effects and then evaluate the impact and success of the writer's choices. When reading and analysing non-fiction texts you will also analyse how the writer uses language to convey their opinions.
	You will learn to write creative and transactional texts, thinking carefully about how to adapt your writing style to suit different purposes, audience and forms.
	You will also practise speaking in a range of different circumstances – individual presentations, class discussions and debates and working in small groups to reach conclusions.
Skills that you will	You will need to be able to retrieve relevant information from a text, analyse and evaluate
require to do this course	how language and structure creates meaning. You will need to be creative and thoughtful when producing written tasks.
	You will need to be able to work independently and as part of group, including taking part in class discussions.
	You will need to complete Home Learning and revision tasks independently to develop your understanding of the content and ability to use the skills needed to pass this qualification.
Assessment details	You will complete two examination papers at the end of the course.
	GCSE English Language Paper 1: Fiction analysis and Creative Writing GCSE English Language Paper 2: Non-Fiction analysis and Transactional Writing
What can this	A good grade at GCSE English will allow you to continue a range of subjects post-16 and is
course lead to?	often a requirement for most post-16 courses and career paths.
You need to	participate in lessons and engage in discussion
	engage with a range of text types
	take risks and be creative in your writing
Notes	
Staff for first	Your English teacher
contact	Astevens@ecclesfield-mlt.co.uk, Curriculum Leader for English

English Literature

Exam board: Course title: Grading:	AQA GCSE English Literature 8702 GCSE Grades 1-9
Links to other subjects	Geography and History
What will you learn on this course?	Over the GCSE course, you will read texts from the literary canon and explore the impact they have had on later texts, contemporary attitudes and social reform. You will be taught to read, understand, analyse and evaluate a range of different texts types by exploring how the writer uses language and structure to explore a range of themes and contexts.
Skills that you will require to do this course	You will need to be able to retrieve relevant information from a text, analyse and evaluate how language, structure and form creates meaning. You will need to be able to make links between a text and the period in which it was written.
	You will need to be able to work independently and as part of group, including taking part in class discussions.
Assessment details	You will complete two examination papers at the end of the course.
	Literature Paper 1: Macbeth and A Christmas Carol
	You will be asked a thematic or character question on each text
	You will be given an extract to analyse but will need to show a deep understanding of the whole text.
	Literature Paper 2: An Inspector Calls, Poetry Anthology and Unseen Poetry
	You will have a choice of two question on An Inspector Calls, a comparison question on the Anthology and the last question requires you to analyse a poem you will be unfamiliar with.
What can this course lead to?	A good grade at GCSE English will allow you to continue a range of subjects post-16.
You need to	 participate in lessons and engage in discussion engage with a range of text types explore the text's contexts
Notes	All students will be required to purchase copies of the examination texts so that they can annotate them in lessons and use them for revision in the run-up to exams.
Staff for first	Your English teacher
contact	Astevens@ecclesfield-mlt.co.uk, Curriculum Leader for English

Business

Γ	
Exam board:	OCR
Course title:	GCSE Business
Grading:	9-1
Links to other	Maths, English, ICT
subjects	
What will you learn	Marketing, including advertising, development of products, setting the best
on this course?	price.
	Recruitment, including how businesses get the right staff and keep them
	working well. Business structures, including the different ways to set up a business.
	Finance, including how businesses get the money to set up and operate and
	how they make a profit.
	Business operations, including how businesses produce the things we buy.
	Influences on businesses, including the environment and how many businesses
	are operating around the world.
Skills that you will	You will be able to understand the business world which you will enter after finishing
require to do this	school/college/university. You will be able to make informed decisions and put forward
course	arguments to persuade others. You will have the knowledge to help you set up a
Course	business of your own. The skills you learn such as evaluation and problem solving will
	be useful in several other subjects.
Assessment details	Your assessment will be two exams at the end of the course, each 90 minutes long.
7 SSCSSITICITE details	There is no controlled assessment (coursework).
	There is no controlled assessment (codisework).
	Some questions will be multiple choice. As well as this, some questions will be
	extended writing to test your ability to explain why you made a particular decision.
	exertace writing to test your ability to explain willy you made a particular decision.
	You will also be tested on your comprehension skills when analysing a piece of text.
What can this	Business can lead on to many vocational qualifications and is a good stepping stone for
course lead to?	you in A Level subjects, especially economics, accountancy and of course A Level
	Business.
You need to	Have an interest in Business whether that is setting up your own or how larger
	businesses work. Have the ability to learn something brand new as this is one of the
	only subjects you have not studied at KS3.
Notes	This is a practical course, using real businesses as examples, you will learn skills to
	help you in decision making and be one step ahead in understanding how businesses
	operate
Staff for first	Mr S Khan <u>skhan@ecclesfield-mlt.co.uk</u> Curriculum Leader
contact	

French

Exam board:	AQA
Course title:	GCSE French
Grading:	New GCSE Grades 9-1
Links to other	English, Geography and History
subjects	Linguistry deadyraptry and rustory
What will you learn on this course?	GCSE French combines linguistic knowledge with cultural understanding of French speaking countries.
	Students will develop their Listening, Reading, Writing and Speaking skills through the study of a variety of contemporary themes such as new technology and social issues. They will also learn how to apply grammatical concepts and improve their extended writing and translation skills.
Skills that you will require to do this course	Students will need strong comprehension and inference skills in order to access the listening and reading papers.
	Students should have a strong level of literacy and be able to write essays in a structured way. They will also need confidence in speaking in the target language as a speaking exam is a compulsory part of the course.
Assessment details	Students will sit 4 exams at the end of Year 11, weighted as follows: 25% Reading
	25% Listening
	25% Speaking
	25% Writing
	Tiered entry means that students will either sit 4 Foundation papers (grades 5-1) or 4 Higher papers (grades 9-4). All papers must be sat at the same tier. Tier of entry will be decided in Year 11 in consultation with student and class teacher.
What can this course lead to?	Languages open the door to many A-Level and University courses and you can of course combine other subjects, such as Engineering, Maths and Law with a language.
You need to	The new GCSE course requires students to be able to manipulate language in order to be able to write and speak spontaneously about a variety of topics. You will need a strong grasp of grammar and a wide range of vocabulary.
	You will also need to read and listen to authentic materials in order to prepare for these elements of the exam.
	Students will be expected to work independently to consolidate knowledge of grammar and vocab and practise exam skills.
Notes	
Staff for first contact	Miss Taylor btaylor@ecclesfield-mlt.co.uk Curriculum Leader

Geography

Exam board:	AQA
Course title:	Geography 8035
Grading:	New GCSE Grades 9-1
Links to other subjects	Maths, English, Science, Languages, Law, Politics and Economics
What will you learn on this course?	The geography course has a mixture of physical and human geography. In physical geography we will focus on three key areas: natural hazards, the living world and physical landscapes. We will explore volcanoes, rainforests and natural wonders in this topic.
	As part of our human geography studies we will look at how the human environment is changing focusing on case studies in Sheffield, Nigeria and Rio. We will also look at how resources are managed and the challenges and opportunities we face. We will have the opportunity to go on two fieldwork trips.
Skills that you will require to do this course	The course requires students to be independent, hardworking and interested in the world around them.
Assessment details	Paper 1 - Living with the physical environment (1½ hours, 35% of final mark)
	Paper 2 - Challenges in the human environment (1½ hours, 35% of final mark)
	Paper 3 - Geographical applications (1¼ hours, 30% of final mark)
What can this course lead to?	Geography graduates are very employable, it has been proven to be the most employable subject! This is due to the range of transferable skills that are developed by studying the subject. Studying Geography can also lead to some very exciting career options such as jobs in environmental sciences, law, politics, journalism and business management.
	GCSE Geography provides an excellent foundation to study a range of subjects at A level including English, Science, Maths and, of course Geography.
You need to	Have a growing interest in issues such as climate change, migration, environmental degradation and social cohesion. Geography is one of the most relevant courses you could choose to study and there has never been a better or more important time to study geography.
	Whatever your passion for the world - fascination with landscapes or concerns about inequality - geography will provide you with knowledge and transferable skills that will reward you personally and advance you professionally. The skills you learn will make you highly employable.
Notes	The course has two pieces of compulsory fieldwork. The transportation for the trips incurs a cost that we ask pupils to contribute towards.
Staff for first contact	Dr C Bourne <u>cbourne@ecclesfield-mlt.co.uk</u> Curriculum Leader Ms A Goulding <u>agoulding@ecclesfield-mlt.co.uk</u> Lead Teacher of Geography

German

Exam board:	
	AQA
Course title:	GCSE German
Grading:	New GCSE Grades 9-1
Links to other	English, Geography and History
subjects	
What will you learn	GCSE German combines linguistic knowledge with cultural understanding of German
on this course?	speaking countries.
	Students will develop their Listening, Reading, Writing and Speaking skills through the
	study of a variety of contemporary themes such as new technology and social issues. They
	will also learn how to apply grammatical concepts and improve their extended writing and
	translation skills.
Skills that you will	Students will need strong comprehension and inference skills in order to access the
require to do this	listening and reading papers.
course	
	Students should have a strong level of literacy and be able to write essays in a structured
	way. They will also need confidence in speaking in the target language as a speaking exam
	is a compulsory part of the course.
Assessment details	Students will sit 4 exams at the end of Year 11, weighted as follows:
	25% Reading
	25% Listening
	25% Speaking
	25% Writing
	Tiered entry means that students will either sit 4 Foundation papers (grades 5-1) or 4
	Higher papers (grades 9-4). All papers must be sat at the same tier. Tier of entry will be
	decided in Year 11 in consultation with student and class teacher.
What can this	Languages open the door to many A-Level and University courses and you can of course
course lead to?	combine other subjects, such as Engineering, Maths and Law with a language.
You need to	The new GCSE course requires students to be able to manipulate language in order to be
	able to write and speak spontaneously about a variety of topics. You will need a strong
	grasp of grammar and a wide range of vocabulary.
	5 1 5 1 1 1 1 1 1 1 1 1 1 1 1 1 1 1 1 1
	You will also need to read and listen to authentic materials in order to prepare for these
	elements of the exam.
	Students will be expected to work independently to consolidate knowledge of grammar
	and vocab and practise exam skills.
Notes	,
Staff for first	Miss Taylor <u>btaylor@ecclesfield-mlt.co.uk</u> Curriculum Leader
contact	- 1. 1. 1. 1. 1. 1. 1. 1. 1. 1. 1. 1. 1.
33.16466	

Health & Social Care

Francisco de	OCD.
Exam board:	OCR
Course title:	Health and Social Care Cambridge National Level 1/2
Grading:	GCSE grades – Pass to Distinction *
Links to other	English (Exam technique / extended writing questions)
subjects	
What will you learn	Students will complete four units of work during the two academic years, which will
on this course?	consist of 120 learning hours
	Unit RO32 – Principles of care in health and social care settings [Exam]
	COMPULSORY UNIT SET BY EXAM BOARD
	Unit RO33 – Supporting individuals through life events [Coursework] **COMPULSORY
	UNIT SET BY EXAM BOARD**
	Unit R035 – Health promotion campaigns [Coursework]
Skills that you will	This course is recommended for the following:
require to do this	J
course	Enjoy coursework rather than exams
	Can use valuable communication skills which are attractive in the modern
	workplace
	Can work independently
	Are interested in the health care system
	Can work to deadlines and has good attendance in school
	Would like to work in Adult care work, Allied Health Profession Support, Health and
	Social Care, Healthcare science assistant or Maternity and Paediatric Support
	Social care, frediction established of fracettiney and faculture support
Assessment details	Your work will be graded level 2 pass, level 2 merit, level 2 distinction, level 2 distinction *.
	g
	Each unit will consist of four learning outcomes, which have clear learning aims to help
	guide them.
	Once internal units are, completed students will get the opportunity to gain feedback from
	knowledgeable members of staff and make corrections before resubmitting their work for
	the final time.
	The externally assessed exam will be a one-hour fifteen minutes written exam and marked
	out of 70. Students will sit this exam at the end of Y11
	Units are graded out of 60 or 70so the total marks that can be awarded for this
	qualification is 190.
What can this	National Health Service
course lead to?	Social Worker
	Care Worker
	Clinical Support Staff
	Occupational Therapist
	Personal Assistant
	Activities Co-ordinator
You need to	Be well organised and proactive to complete coursework by deadline dates. Have an
	interest in the health care system.
Notes	During the delivery of the course students may be asked to attend P6 intervention sessions
	where needed to support their learning.
Staff for first	Ms S Staveley <u>sstaveley@ecclesfield-mlt.co.uk</u> Curriculum Leader
contact	
•	

History

r	
Exam board:	EDEXCEL
Course title:	GCSE History
Grading:	New GCSE Grades 9 - 1
Links to other	English, Languages, Law, Politics, Philosophy, Psychology, Economics, Sociology, Media
subjects	Studies
What will you learn on this course?	The focus will be mainly on the development of medicine from 1250 to the present day looking at the some of the key turning points from the development of Germ Theory to the creation of the NHS. There is also an opportunity to study how WW1 and the horrors of trench warfare acted as a catalyst for the development of medicine.
	The focus then moves to the American West during the nineteenth century and how the most powerful country in the world was finally settled and the foundations were laid for its development into the power that it is today. There is also an opportunity to study the enigma that is Elizabeth I and gain an insight into the challenges that shaped her into, perhaps, the most formidable monarch this country has ever seen.
	Germany between the wars then becomes the focus as students learn about how Germany recovered from WW1 and then fell into depression again giving rise to Hitler and the Nazis.
	Apart from having the opportunity to study a wide range of exciting historical periods and gain a deeper understanding of the world, you will also have the opportunity to learn a range of handy skills that will help you with A-levels and future work. These include: • Excellent communication and writing skills • How to construct an argument • Research and problem skills • Investigation and problem-solving skills
	Analytical and interpretation skills.
Skills that you will require to do this course	Communication, problem solving, research, analysis, arguing and essay writing
Assessment details	Three papers: Paper 1 (1 hour and 15 minutes worth 30% of the overall mark) – 'Medicine in Britain c1250 to present' with 'The British sector of the Western Front: injuries, treatment and the trenches'. Paper 2 (1 hour and 45 minutes worth 40% of the overall mark) – 'The American West c1835 – c1895' with 'Early Elizabethan England, 1558 – 88' Paper 3 (1 hour and 20 minutes worth 30% of the overall mark) – Weimar and Nazi Germany
What can this course lead to?	GCSE History provides an excellent foundation to study a range of literacy based subjects at KS5 including English, Sociology and, of course History. Studying History can also lead to some very exciting career options including Law, Politics, Marketing, Journalism, Business, Media and Teaching
You need to	Be interested in History and have an enquiring and analytical mind. The new GCSE course covers a wide period of time so an aptitude to retain and apply facts would also be very useful. Finally, an ability to articulate your thoughts both through class discussion and in writing will help you to get the most from the course.
Notes	History may be a study of the past but it is immensely important for our understanding of the future. Lessons learnt from the past can help us to avoid making the same mistakes in the future. History also helps us to develop a more balanced view of the world by studying a range of historical sources we can develop more informed and critical judgements about world events today. Finally, there is great inspiration to be found in the past which can provide great motivation and help us in our own careers to make a difference to the world
Staff for first	Please speak to your classroom teacher first as they will be best placed to give you the
contact	personalised support you need. Rfishwick@ecclesfield-mlt.co.uk GFeechan@ecclesfield-mlt.co.uk rsanderson@ecclesfield-mlt.co.uk tbower@ecclesfield-mlt.co.uk IHenderson@ecclesfield-mlt.co.uk

Hospitality and Catering (Food Technology)

· · · ·	T
Exam board:	WJEC
Course title:	Hospitality and Catering Level 1/2 Award
Grading:	L1 Pass – L2 Distinction*
Links to other	Biology, Health and Social Care, PE
subjects	
What will you learn on this course?	This course has been designed to develop learner's knowledge and of a range of hospitality and catering providers for example: how they operate and what they have to take into account to be successful. There is the opportunity to learn about issues related to nutrition and food safety and how they affect successful hospitality and catering operations. In this qualification, learners will also have the opportunity to develop food preparation and cooking skills as well as transferable skills of problem-solving, organisation and time management, planning and communication. Through the two units, learners will gain an overview of the hospitality and catering industry and the type of job roles that may be available to assist them in making choices about progression. Successful completion of this qualification could support entry to qualifications that develop specific skills for work in hospitality and catering industries. Unit 2 of the course is 60% of the overall grade & lots of skills & practice are required prior to completing the coursework over the two years. Students cannot pass the course without cooking regularly and the coursework consists of assignments that have to be completed in a set amount of time by a set deadline.
	in a set amount of time by a set deadline.
61:11 11 1	
Skills that you will	The ability to problem solve, think creatively, work independently, be organised and a
require to do this	clean and tidy person are essential to doing well on this course.
course	
Assessment details	
	WJEC Vocational Award in Hospitality and Catering
	Unit number Unit title Assessment
	1 The Hospitality and Catering industry Mandatory External 40%
	2 Hospitality and Catering in action Mandatory Internal 60%
What can this	Further hospitality and catering course, courses in food science and nutrition, catering and
course lead to?	food preparation courses.
You need to	Be interested catering and the hospitality industry.
	This ever growing sector offers you a great opportunity to develop skills that could lead
	into either a career or further training at college, apprenticeships or 6 th form.
	Be willing to produce coursework that evidences the skills you have developed over the
	course and be able to meet the deadlines for this set by your teacher.
	Work hard and be organised
Natas	As you was a second that the way will be manufactured as the state of the second that the seco
Notes	As you may appreciate, there will be regular requests when students will be required to
	bring in ingredients in order to practice the catering elements of the course.
Chaff fan finst	Mrs C Blackill oblackill@acalesfield relb as ut Comissions Landau
Staff for first	Mrs S Blashill <u>sblashill@ecclesfield-mlt.co.uk</u> Curriculum Leader
contact	Mrs A Dean <u>adean@ecclesfield-mlt.co.uk</u>

Information Technology

Exam board: Course title: Grading:	Eduqas Level 1/2 Vocational Award in ICT (Tech Award) L2 Distinction * - L1 Pass
Links to other subjects	Maths, English, Business, Computer Science
What will you learn on this course?	The Vocational Award in ICT has been designed to support learners in schools who want to learn about this vocational sector and the potential it can offer them for their careers or further study. It is most suitable as a foundation for further study. This further study would provide learners with the opportunity to develop a range of specialist and general skills that would support their progression to employment. The applied purpose enables learners to learn in such a way that you develop: Image Editing Databases Spreadsheets Mail Merge ICT in Society
Skills that you will require to do this course	 Enjoy coursework rather than exams Can communicate their knowledge to others Can work independently Want an introduction to ICT in society Would like to work in ICT or similar Can work to deadlines and has good attendance in school
Assessment details	Unit 1 exam 40% Unit 2 coursework – 4 tasks 60%
What can this course lead to?	ICT, Computer Science, Business, Administration, Data
You need to	Have an interest in ICT and data
Staff for first contact	Mr J Firth <u>jfirth@ecclesfield-mlt.co.uk</u> Lead teacher Mr T Wright <u>twright@ecclesfield-mlt.co.uk</u> Curriculum Leader

Mathematics

Exam board:	Edexcel
Course title:	GCSE Mathematics 1MA1
Grading:	Foundation tier grades 1 – 5 and Higher tier grades 4 – 9
Links to other	Science and Geography
subjects	Science and Geography
What will you learn on this course?	The course will develop your understanding of: Number, Algebra, Ratio, Proportion and Rates of Change, Geometry and Measures, Probability and Statistics.
	You will build upon the mathematical skills and understanding that you will already have developed during key stage 3. You will learn new mathematical techniques and develop problem solving, creativity and reasoning skills. You will also develop your decision making when selecting appropriate methods to solve mathematical problems.
Skills that you will require to do this course	 There is more emphasis placed on problem solving, reasoning and communication. Fluency – you will need to practise the skills learned. Reasoning – you will have to explain your methods and communicate your ideas.
	 Problem Solving – you will need to apply your knowledge.
	More content has been added to both the foundation and higher tiers to challenge and stretch the students.
Assessment details	GCSE Mathematics is fully assessed by three equally weighted exam papers each worth 80 marks. Each paper is 1 hour and 30 minutes long. Paper 1 is a non-calculator assessment and a calculator is allowed for paper 2 and paper 3.
	The assessment will cover the following content headings: number, algebra, geometry and measures, probability, statistics and ratio, proportion and rates of change.
What can this course lead to?	The course gives the students the appropriate mathematical skills, knowledge and understanding to help them to progress to a full range of courses and careers. This includes level 3 mathematics courses as well as biology, geography and psychology, where the understanding and application of mathematics is crucial.
	A grade 4 is considered to be a standard pass in Maths and may be the minimum requirement for many employers and college courses.
You need to	Learn and memorise formulae for your examinations. Over the course, you will be asked to work independently and in groups on a wide variety of activities that will develop your understanding of the subject.
Notes	Homework is a vital part of the learning process in Mathematics. It gives students the chance to practise skills learnt in class and to find out whether or not they have really understood the work. It is set weekly and will typically take the form of Hegarty Maths or past exam questions.
	Students are expected to bring the following equipment to lessons: pencil, ruler, pair of compasses, protractor and a scientific calculator. Given two thirds of the marks come from a calculator paper it is essential all students have a scientific calculator which they are familiar with in lessons and in the exams.
Staff for first contact	Mrs L Orme <u>lorme@ecclesfield-mlt.co.uk</u> Curriculum Leader Miss Z Lawrence <u>zlawrence@ecclesfield-mlt.co.uk</u> Lead Teacher Miss K Willoughby <u>kwilloughby@ecclesfield-mlt.co.uk</u> Lead Teacher Mrs C Holmes <u>cholmes@ecclesfield-mlt.co.uk</u> Lead Teacher

Music Practice

Francis Laboration	D
Exam board:	Pearson
Course title:	BTEC Tech award in Music Practice
Grading:	L1 Pass – L2 Distinction
Links to other	Performing Arts
subjects	
What will you learn on this course?	The Award gives learners the opportunity to develop sector-specific knowledge and skills in a practical learning environment. The main focus is on four areas of equal importance,
	which cover the:
	• development of key skills that prove learners' aptitude in music such as responding to a musical brief using musical skills and techniques
	• processes that underpin effective ways of working in the music industry, such as the development of musical ideas in performance, composition and production, and using skills and techniques for rehearsal to respond to a music industry brief
	attitudes that are considered most important in the music industry, including personal management and communication
	• knowledge that underpins effective use of skills, processes and attitudes in the sector such as musical skills and styles.
	This popular vocational music course prepares students for a world of work in the music industry. Learning skills and developing student knowledge of the wide range of career options available in the commercial sector of the Music Business.
Skills that you will require to do this course	The music industry offers many opportunities for employment and is not limited to those who are able to play an instrument. The choice of units within the course reflects this. Learners may choose to follow a practical course by taking the performing units or a more technology based approach by completing the music industry units. Students will use industry standard equipment and gain experience from working with professionals operating in the music industry.
Assessment details	Component 1: Exploring Music Products and Styles (internal)
	Component 2: Music Skills Development (internal)
	Component 3: Responding to a Commercial Music Brief (External)
What can this	A Level music.
course lead to?	Study of a vocational qualification at Level 3, such as a BTEC National in Music or a
	BTEC National in Music Technology, prepares learners to enter employment or
	apprenticeships, or to move on to higher education by studying a music-related degree.
You need to	Be interested in performing as a soloist or in an ensemble.
	Have an interest in the music industry and how it runs.
	Be willing to rehearse in your own time.
Notes	You <u>DO NOT</u> need to own a musical instrument to study this course, instrumental lessons would be beneficial and these can be organised through school, please see to Mr Eddy for more details.
Staff for first	Mr Eddy <u>ceddy@ecclesfield-mlt.co.uk</u> Curriculum Leader
	Mr Silcock msilcock@ecclesfield-mlt.co.uk Teacher
contact	I'II SIICOCK IIISIICOCKWECCIESIIEIU-IIIIC.CO.UK I PERCITEI

Performing Arts

Evens beaudy	Desugge
Exam board:	Pearson
Course title:	BTEC Level 1/ Level 2 Technical Award in Performing Arts
Grading:	L1 Pass – L2 Distinction*
Links to other	English, Music, Art, History
subjects	
What will you learn	COMPONENT ONE Exploring the Performing Arts
on this course?	Exploring the renorming 7116
on this course:	Aim.
	To get a taste of what it's like to be a professional actor across different styles.
	You will explore: Performance styles, creative intentions and purpose
	Performance roles, responsibilities and skills. How practitioners create and influence what's
	performed
	COMPONENT TWO Developing skills and techniques
	Aim.
	To develop skills and techniques in the chosen discipline of acting.
	You will: Gain physical, interpretive, vocal and rehearsal skills during workshops and classes.
	Apply their technical, stylistic and interpretive skills in performances
	Reflect on their progress and use of skills in performance, as well as how they could improve
	Reflect off their progress and use of skins in performance, as well as now they could improve
	COMPONENT THREE Performing to a brief
	Aim.
	Consider how practitioners adapt their skills for different contexts and put this into practice
	in a performance.
	To do this you will: Use the brief and what you've learned to come up with ideas for the
	performance. Choose the skills and techniques you'll need. Build on your skills in classes,
	workshops and rehearsals. Review the development process within an idea and skills log.
	Perform a piece lasting 10-15 minutes to an audience
	Reflect on the performance in an evaluation report
Skills that you will	Students need to be able to work with a range of different students as they explore a range
require to do this	of themes and issues. The course requires students to be able to think creatively with a
course	range of different Drama styles and be able to perform their work to the class. Students will
	analyse each other's ideas and will need to be able to explain why they did what they did.
Assessment details	Component One 30% Internally assessed
	, , , ,
	Component Two 30% Internally assessed
	Component Three 40% Externally assessed
What can this	A Level Drama or Theatre Studies. A Level Performing Arts. Level 3 Performing Arts courses
course lead to?	
You need to	Make sure that you are comfortable working in groups practically and are happy to perform
	your ideas to the class
Notes	Studying Performing Arts is a great confidence builder and teaches a range of life skills that
1.3000	will be needed in everyday life and future employment. The course is not designed just for
	students who are hoping to pursue a career in the Arts, but for those looking to build up
	their confidence. If you are interested in taking this course, please make sure you discuss
Ch-ff f- C	this with your Drama teacher.
Staff for first contact	BSmithard@ecclesfield-mlt.co.uk – Curriculum Leader

GCSE Physical Education

Exam board:	OCR			
Course title:	GCSE PE			
Grading:	New GCSE Grades 9-1			
Links to other subjects	Maths (HR / Fitness tests), English (Exam technique / extended writing questions) Biology (cardiovascular, respiratory, muscular, skeletal systems), Engineering (Levers, axes of rotation, planes of movement)			
What will you learn on this course?	 The course is broken down into three parts: Practical (30% of your overall GCSE grade) You will study a number of sports both individual and team sports in school in order to help find which one suits you. The three sports (1 individual, 1 team and 1 either) you receive the highest grade in will count towards your final GCSE mark. Many students do use sports they take part in outside of school time, examples include: horse riding, swimming and skiing. You will take part in a practical assessment moderation during the spring term. 			
	 Theory (60% of your overall GCSE grade) You have the opportunity to find out more about the subject, topics include: Health, fitness, performance, training, sporting initiatives, diet and psychology. Anatomy and Physiology (bones, joints, muscles, the circulatory and respiratory system) 			
	Controlled Assessment (10% of your overall GCSE grade) The controlled assessment (in-school course work) is assessed as follows: Completed through controlled assessments Written portfolio to be produced as evidence Students analyse their own performance in a sport of their choice Written piece to be produced as evidence			
Skills that you will require to do this course	It is recommended that students take part in a sports team/s outside of school and compete at a high level. We also suggest students have participated in a number of extra-curricular activities and competitions during KS3 and continue to do so in KS4. It is also advised that students are achieving strong tracking grades in Y9 for English and Science to support understanding of the content and accessing the vocabulary within the exam papers.			
Assessment details	An external moderator will assess a sample of students in the practical element and coursework. This will be arranged in the second year of the qualification. Students will complete two exam papers, both an hour long to assess their knowledge in the			
What can this course lead to?	theory element. Personal Trainer PE Teacher Sports Coach Sports Therapist Fitness Centre Manager Sports Administrator Sports Development Officer			
You need to	This course is perfect for those who participate in competitive sport, in two disciplines on a regular basis. They would also be interested in theoretical side of physical activity and the impact this has on the human body. It is a great course if you wish to pursue a career as a PE teacher, sports coach, and physiotherapist or similar.			
Notes	During the delivery of the course students may be asked to attend P6 intervention sessions where needed to support their learning, attend extra-curricular sports clubs to develop practical skills as well as represent the school in sports fixtures.			
Staff for first contact	Mr. N. Thompson - Curriculum Leader: PE - nthompson@ecclesfield-mlt.co.uk			

Religious Studies

Exam board:	AQA		
Course title:	GCSE Religious Studies		
Grading:	New GCSE Grades 9-1		
Links to other	English and History		
subjects			
What will you learn on this course?	Students will study a wide range of ethical issues that will include topics such as euthanasia, abortion, climate change, war and crime. They will be asked to consider their own opinion on each of these subjects and then apply Christian beliefs and teachings. For example, they will consider in which circumstances, (if any) abortion is acceptable. They will then apply Christian teachings to the question and argue both in favour and against the statement that 'abortion is always wrong.'		
	To be able to apply Christian teachings to ethical questions, students will study Christian Beliefs and Teachings and Christian Practices. They will consider such things as the nature of God, the Problem of Evil and the role of Jesus in salvation.		
	To broaden students' wider knowledge of religion, they will also study Buddhist Beliefs and Teachings. Buddhism has half a billion followers worldwide, and is becoming increasingly popular in the UK. Students will study the importance of the Three Refuges: Dharma, Sangha and the Buddha. They will also consider the similarities and differences between the Theravada and Mahayana traditions and study key foundations of faith. In addition, students will also study Buddhist Practices such as mediation and worship.		
Skills that you will require to do this course	 The specification is designed for students who: Ask questions about belief, values, meaning, purpose and truth and want to develop their own attitudes towards religious issues. Are willing to develop analysis and research skills for further study Are prepared to develop and apply knowledge and understanding of Christianity & Buddhism Want to construct written well-informed and balanced arguments on matters concerned with religious beliefs 		
Assessment details	Examination: 100% of total mark, 2 exams: Exam 1 – Christianity & Buddhism - Beliefs & Teachings & Practices (50%) Exam 2 – Themes (50%) Theme A – Relationships and Families (same sex relationships, sexuality). Theme B – Religions and Life (abortion, the environment, euthanasia, creation). Theme D – Religion, peace and conflict (Holy War, Just War, Pacifism). Theme E – Religion, crime and punishment (Aims of punishment, forgiveness)		
What can this course lead to?	A Levels or other higher education qualifications Any career which involves working with people such as Law, police work, teaching, social work, medical sciences etc. Religious Education illustrates a student's ability to listen to differences of opinion, evaluate information, and reach a reasoned conclusion.		
You need to	Ensure you are fully informed about the course and what will be expected of you before opting for the subject – speak to your RPE teacher for more information		
Staff for first	Ms E Hunter <u>ehunter@ecclesfield-mlt.co.uk</u> Curriculum Leader		

Spanish

Exam board:	1404		
	AQA		
Course title:	GCSE Spanish		
Grading:	New GCSE Grades 9-1		
Links to other	English, Geography and History		
subjects			
What will you learn	GCSE Spanish combines linguistic knowledge with cultural understanding of Spanish		
on this course? speaking countries.			
	3 3		
	Students will develop their Listening, Reading, Writing and Speaking skills through the		
	study of a variety of contemporary themes such as new technology and social issues. They		
	will also learn how to apply grammatical concepts and improve their extended writing and		
	translation skills.		
Skills that you will	Students will need strong comprehension and inference skills in order to access the		
require to do this			
•	listening and reading papers.		
course	Chudanta shauld have a strong level of literacy and he able to write econys in a structured		
	Students should have a strong level of literacy and be able to write essays in a structured		
	way. They will also need confidence in speaking in the target language as a speaking exam		
	is a compulsory part of the course.		
Assessment details	Students will sit 4 ayams at the and of Voar 11, weighted as follows:		
Assessment details	Students will sit 4 exams at the end of Year 11, weighted as follows:		
	25% Reading		
	25% Listening		
	25% Speaking		
	25% Writing		
	Tiered entry means that students will either sit 4 Foundation papers (grades 5-1) or 4		
	Higher papers (grades 9-4). All papers must be sat at the same tier. Tier of entry will be		
	decided in Year 11 in consultation with student and class teacher.		
What can this	Languages open the door to many A-Level and University courses and you can of course		
course lead to?	combine other subjects, such as Engineering, Maths and Law with a language.		
course lead to:	Combine other subjects, such as Engineering, matris and Law with a language.		
You need to	The new GCSE course requires students to be able to manipulate language in order to be		
104 11004 10111	able to write and speak spontaneously about a variety of topics. You will need a strong		
	grasp of grammar and a wide range of vocabulary.		
	grapp or grammar and a wide range or vocabulary.		
	You will also need to read and listen to authentic materials in order to prepare for these		
	elements of the exam.		
	S.G. G.		
	Students will be expected to work independently to consolidate knowledge of grammar		
	and vocab and practise exam skills.		
Notes			
Staff for first	Miss Taylor <u>btaylor@ecclesfield-mlt.co.uk</u> Curriculum Leader		
contact			

Sports Science

Exam board:	OCR			
Course title:	Cambridge National Sports Science			
Grading:	GCSE grades – Pass to Distinction *			
Links to other	Maths (HR / Fitness tests), English (Exam technique / extended writing questions) Biology			
subjects	(cardiovascular, respiratory, muscular, skeletal systems)			
What will you learn				
on this course?				
on this course:	cause injury. Discuss the importance of warm ups and cool downs. Identify a range of types of common sports injuries as well as recognise symptoms of common medical conditions and illnesses. • Unit R181 – Identify the principles of training in a sporting context. Know how			
	training methods target different fitness components. Be able to conduct fitness tests, create your own skills related fitness tests and develop a fitness-training programme.			
	• Unit R182 – Know the functions, roles of the muscular, skeletal, cardiovascular,			
	and respiratory system. Discuss the short and long-term effects of each system. Study how			
	technology can be used to help record changes on these body systems.			
Skills that you will	This course is recommended for the following:			
require to do this	Enjoy coursework rather than exams			
course	Can communicate their knowledge with others			
	Can work independently			
	Enjoy leading sports activities			
	Enjoy researching and writing about fitness and sport			
	Can work to deadlines and has good attendance in school			
Assessment details	Your work is graded between a level 1 pass, level 1 merit, level 1 distinction, level 2 pass, level 2 merit, level 2 distinction, level 2 distinction*. Total marks are out of 200, with the exam unit worth 80 marks and the coursework units each worth 60 marks. The final grade is determined by a two internally assessed assignments completed during the two-year course (R181 and R182) and by one externally assessed 1h15m examination			
	in Y11 (R180). Work will be assessed regularly. Students are given feedback on progress throughout the			
	course. Evidence for assessment can be in the form of assignment or project work, case studies, workplace assessment, role play and oral presentations.			
What can this	Personal Trainer			
course lead to?	PE Teacher			
	Sports Coach			
	Physiotherapist			
	Fitness Centre Manager			
	Sports Administrator			
	Sports Development Officer			
	Youth and Community worker			
You need to	This course is perfect for those who enjoy sport and theoretical side of physical activity			
	and the impact this has on the human body. It is a great course if you wish to pursue a			
B.L.	career as a PE teacher, sports coach, and physiotherapist or similar.			
Notes	During the delivery of the course students may be asked to attend P6 intervention sessions			
C) ((C)	where needed to support their learning.			
Staff for first	Mr. N. Thompson - Curriculum Leader: PE			
contact	nthompson@ecclesfield-mlt.co.uk			

Statistics

Francisco de Caralle	Fdanal			
Exam board:				
Course title:				
Grading:	Foundation tier grades 1 – 5 and Higher tier grades 4 – 9			
Links to other subjects Maths, Science, Computing, Geography, Business and Economics				
What will you learn on this course?	The course will develop your understanding and confidence with statistical techniques and therefore enable you to apply these techniques flexibly to solve statistical problems.			
	Statistics will give you the opportunity to broaden your knowledge in a key component of maths that is relevant to everyday life. You'll develop a core statistical grounding, as well as transferable skills and understanding that's applicable to a range of other subjects and careers.			
	You will build upon the statistical skills and understanding that you will already have developed during key stage 3 Mathematics. You will develop your understanding of the following areas: collection of data, summarising data, time series, index numbers, probability, probability distributions, processing and representing data and scatter diagrams and correlation.			
Skills that you will require to do this course	Statistics is not just about processing data and students should not under-estimate the amount of detailed written work and use of precise language that is involved. You will learn to process, analyse and interpret data.			
Assessment details	GCSE Statistics is fully assessed by two equally weighted exam papers each worth 80 marks. Each paper is 1 hour and 30 minutes long. Both papers allow the use of a calculator and both will cover all content.			
What can this course lead to?	In the real world we are constantly bombarded, through the media, with graphs, economical data such as retail price index (RPI) and various other statistical statements. You will find that understanding statistics is important in all aspects of everyday life. When you have completed this course you should have a far greater understanding of how to interpret and use statistical statements.			
	If you are continuing in education, you will have acquired important skills required for studying these subjects. Biology, psychology, economics, geography, engineering and archaeology are among the many subjects that rely at times on an understanding of statistical data. If you decide to continue with mathematics at AS Level you will find that you already know a lot of the content of the statistics option.			
You need to	Learn and memorise formulae for your examinations. Over the course, you will be asked to work independently and in groups on a wide variety of activities that will develop your understanding of the subject.			
Notes	Homework is a vital part of the learning process in Statistics. It gives students the chance to practise skills learnt in class and to find out whether or not they have really understood the work			
Staff for first	Mrs L Orme lorme@ecclesfield-mlt.co.uk Curriculum Leader			
contact	Mrs C Holmes cholmes@ecclesfield-mlt.co.uk Course Teacher			

White Pathway Option Form Name: ______

- Please complete the table below indicating your preferred option choices.
- Please give least 2 reserve options from Options 1, 2 or 3.

Tutor Group:

• Forms will not be accepted without these Options completed.

Compulsory subjects	Compulsory Humanities, choose one of the following	Option 1 Choose one of the following subjects	Option 2 Choose one of the following subjects	Option 3 Choose one of the following subjects
English	Geography	Art	Art	Art
Maths	or	Business	Business	Business
Combined	History	Computer Science	Computer Science	Computer Science
Science		Engineering	Engineering	Engineering
PE (core)		Health & Social Care	Health & Social Care	Health & Social Care
RPE (core)		Hospitality & Catering	Hospitality & Catering	Hospitality & Catering
PSHCE		Information	Information Technology	Information Technology
		Technology	Music	Music
		Music	PE GCSE	PE GCSE
		PE GCSE	Performing Arts	Performing Arts
		Performing Arts	Photography	Photography
		Photography	Religious Studies	Religious Studies
		Religious Studies	Sport Science	Sport Science
		Sport Science	Statistics	Statistics
		Statistics		

Please indicate your choices in the table below:

Signed by Form Tutor:

	Option Choice (Insert name of subject below)	
Humanities Option		
Option 1 (list in order of preference)		
Option 2 (list in order of preference)		
Option 3 (list in order of preference)		
Two subject reserve choices: (Please list in order of preference.)	1)	
Signed by Student:		
Signed by Parent/Carer:	Date:	

Please return your completed form to your Form Tutor by **7th February 2024.**